



# Industry Focus: PALM OIL

Prepared by: Lynette Lee Toh Wei Liang

SMEBank-SCEA@smebank.com.my (603) 2615 2020









## **Industry Focus: Palm Oil (1/9)**



Since last year, the CPO prices have been trending upwards given supply shocks induced by lockdowns. The prices jumped 59.8% y-o-y to RM4,417 in 2021 (2017-2019 average: RM2,348). The price rally continues, averaging at RM6,051 in 1Q2022. Malaysia Palm Oil Board (MPOB) expects prices to hover RM5,000-RM8,000 before stabilising in 2H (full year forecast: ~RM4,250/tonne).

Sub-Sector (Description)	Outlook
Growing of oil palm	Positive

While high CPO prices is beneficial to the upstream segment of palm oil, midstream and downstream segments would face heftier input/production costs.

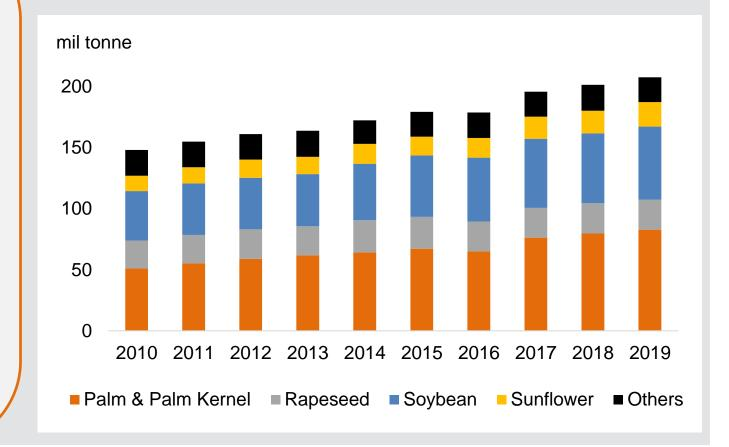
CPO prices will remain elevated in the near-term due to:

- Supply disruptions in Malaysia
  - Output uncertainties on major oilseeds due to the Russia-Ukraine conflict & drought in South America
- Indonesia's higher export levies

Key downside risks in the medium/long term include:

- Lower demand due to a global slowdown
- Protracted shortages of workers/ Untimely arrival of foreign workers
- Insufficient fertiliser application could lead to lower Fresh Fruit Bunch (FFB) yield Russia is a major producer of fertiliser, at ~22% of global ammonia exports, 14% of the world's urea exports & ~14% of monoammonium phosphate.

Palm oil and palm kernel oil contributed 39.9% of global vegetable oil production in 2019







## **Industry Focus: Palm Oil (2/9)**



#### **Recent developments**

- + Previously, the Indonesian government compelled companies to sell 30% of their projected CPO and olein exports domestically. While the restriction had been eliminated, the upper limit of palm oil export levies was doubled, from USD375/mt to USD675/mt.
- + Ukraine and Russia produced 7.3 mil tonnes and 5.8 mil tonnes of sunflower oil, respectively, in 2020. Around 73% of global supply come from these 2 countries. Due to a shortage of sunflower oil caused by the war, EU is considering lifting a prohibition on palm oil
- + Although India's rapeseed production hit a new high of 11 mil tonnes in Mar (+28% y-o-y), it would still need to import more than 1 mil tonnes of vegetable oils each month as Ukraine & Russia supplied >90% of its imported sunflower oil. To meet demand, India reduced CPO import duties from 7.5% to 5%.
- In early March, the MPOC projected that China's palm oil imports would remain flat at 6.7 mil tonnes in 2022 (2021: 6.63 mil). That was before the government imposed lockdowns in cities like Shenzhen and Shanghai. Given dented demand, China's palm oil imports are likely to drop.
- Oil palm growers are facing a 10%-15% increase in operational costs, which include fertilisers, labour costs and fuel.

#### Differences between palm oil and palm kernel oil





Palm oil is extracted from the flesh or pulp of the fruit (the outer part).

Palm oil is traditionally used for edible purposes such as cooking, frying and as a food ingredient.

Palm oil is a rich source of carotenoids and vitamin E.

Trans fat-free and cholesterol-free.

Boasts a balanced ratio of unsaturated and saturated fatty acids.

Palm kernel oil is extracted from the soft part of the seed (the inner part).

Palm kernel oil is generally used for non-edible purposes such as the formulation of soaps, cosmetics and detergents.

Also popularly used in commercial cooking and frying because it remains stable at high cooking temperatures, is lower in cost and allows for a longer shelf life than other vegetable oils.

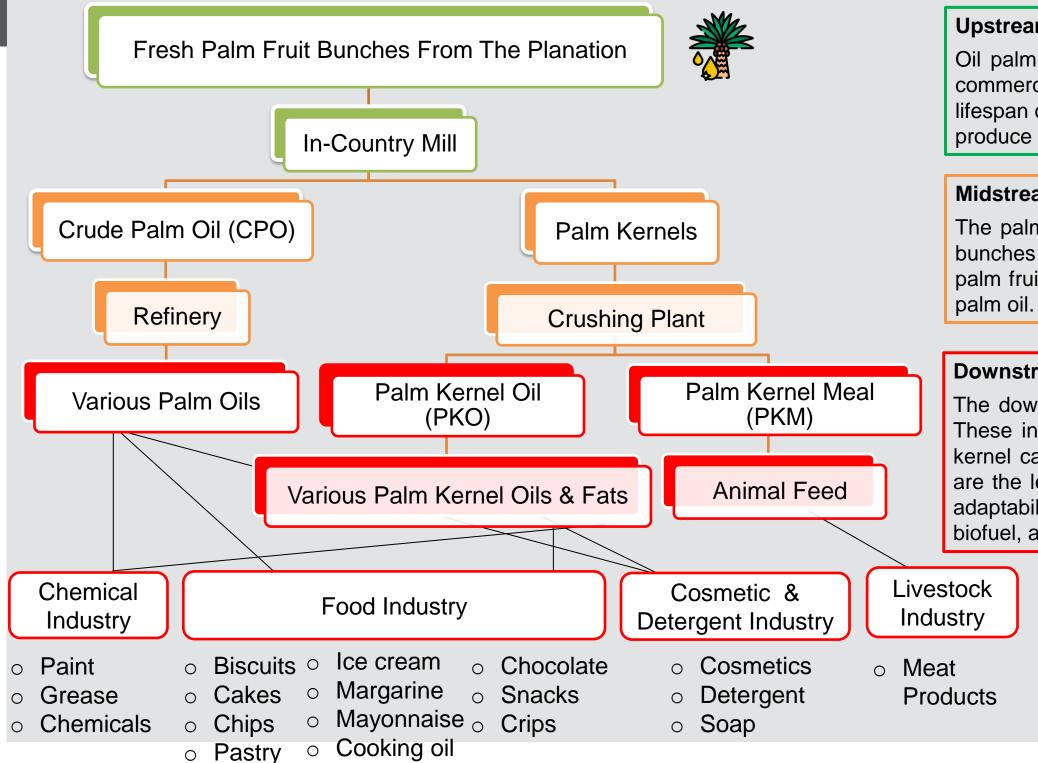
Palm kernel oil, semi-solid at room temperature, is more saturated than palm oil and comparable to coconut oil.





## **Industry Focus: Palm Oil (3/9)**





#### **Upstream: Planting, Cultivation, and Harvesting**

Oil palm trees typically bear fruit 30 months after being planted, with commercial harvest starting 6 months later. The average commercial lifespan of an oil palm tree is about 25 years. Fully mature oil palms can produce 18-30 metric tons of fresh fruit bunches (FFB) per hectare.

#### Midstream: Crushing, Refining, and Processing

The palm fruits are enzyme-deactivated and separated from the palm bunches after sterilisation (high-pressure steam) in palm oil mills. The palm fruitlets will then be crushed in a pressing machine to extract the

#### **Downstream: End Application**

The downstream segment refers to the retailing of the end-products. These include palm olein (CPO), palm stearin (CPO and PKO), palm kernel cake (PKO), and other substrate bases. CPO olein and stearin are the leading segments among palm's derivatives because of their adaptability and application range: edible oil, surfactants, cosmetics, biofuel, animal feed and lubricants.

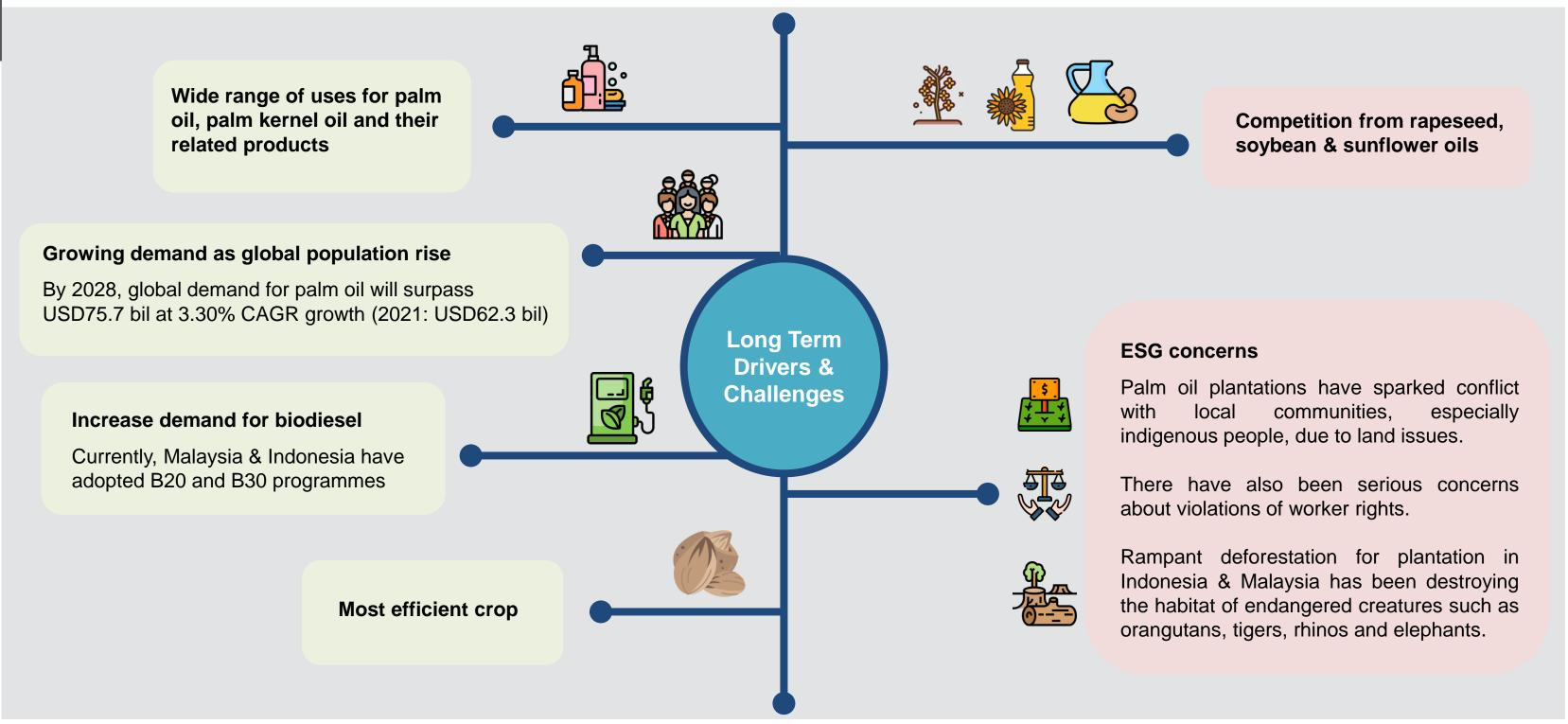
> High CPO prices will translate into better revenue for the upstream sector. On the other hand, the midstream and downstream sectors would need to

incur higher production costs.



## **Industry Focus: Palm Oil (4/9)**





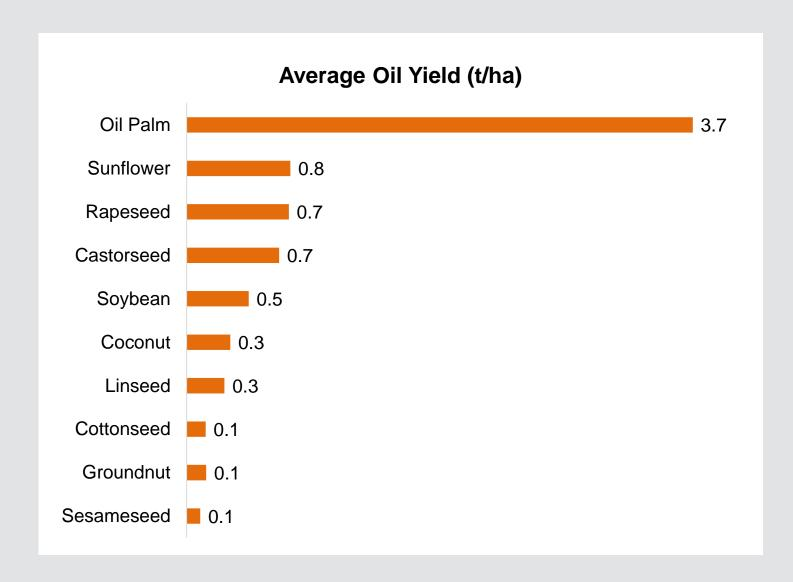


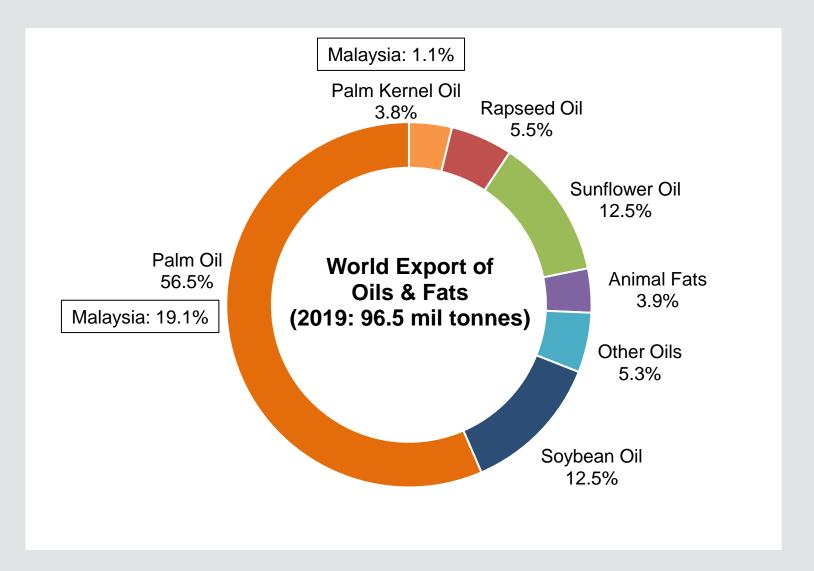


## **Industry Focus: Palm Oil (5/9)**



- Oil palm generates the most vegetable oil per hectare among the world's top 10 primary oil seeds. It is an extremely efficient crop since it can produce large amount of oil over small areas of land, almost all year round.
- In 2019, palm oil and palm oil kernel made up 60.3% of world oils & fats export. Malaysia plays an important role as a supplier in the global oils & fats market, contributing to 20.2% of world exports.





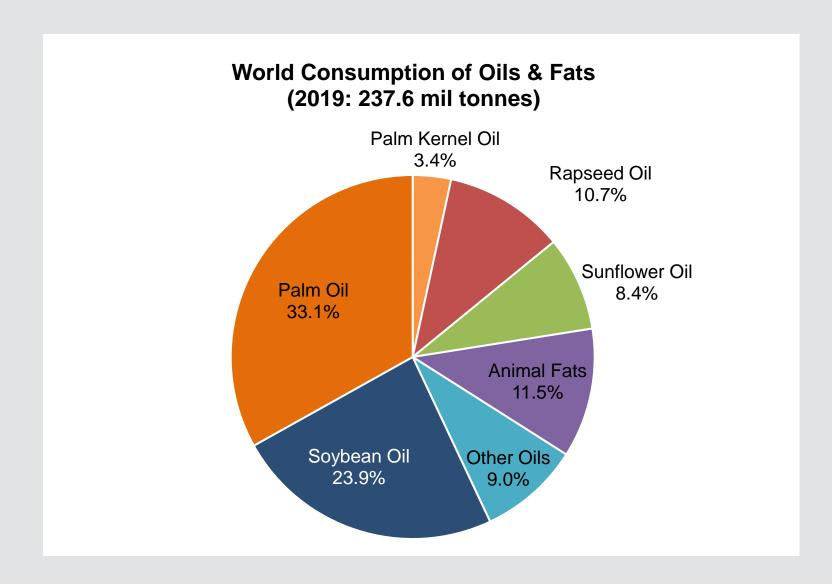


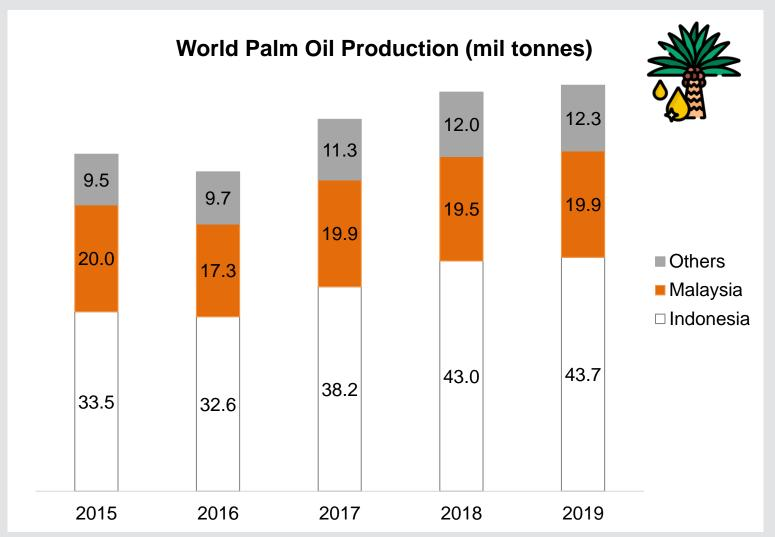


## **Industry Focus: Palm Oil (6/9)**



- Of 237.6 mil tonnes of oils & fats consumed globally in 2019, palm oil and palm kernel constituted 36.5% of the total.
- Malaysia is the 2<sup>nd</sup> largest producers of palm oil & palm kernel oil in the world. While our production level has been relatively stable at ~19-20 mil tonnes per year, rival Indonesia has been gradually increasing its output over the past few years.





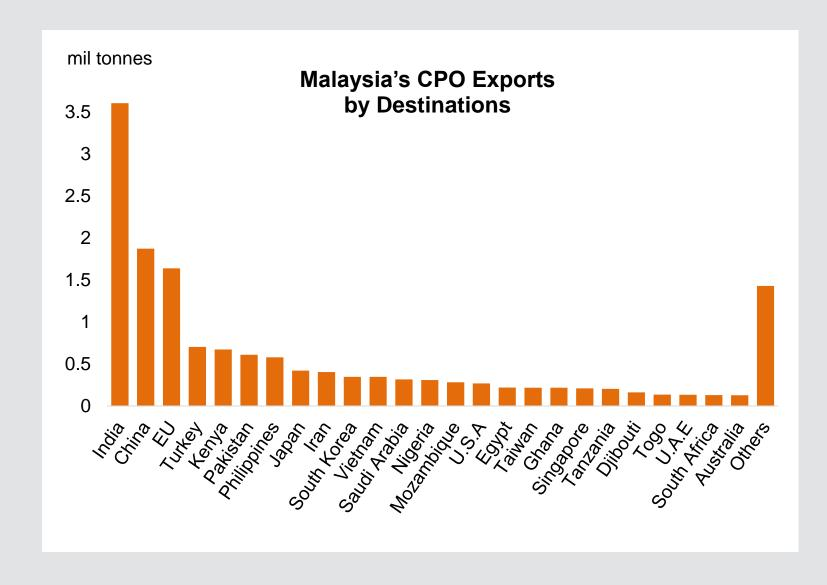


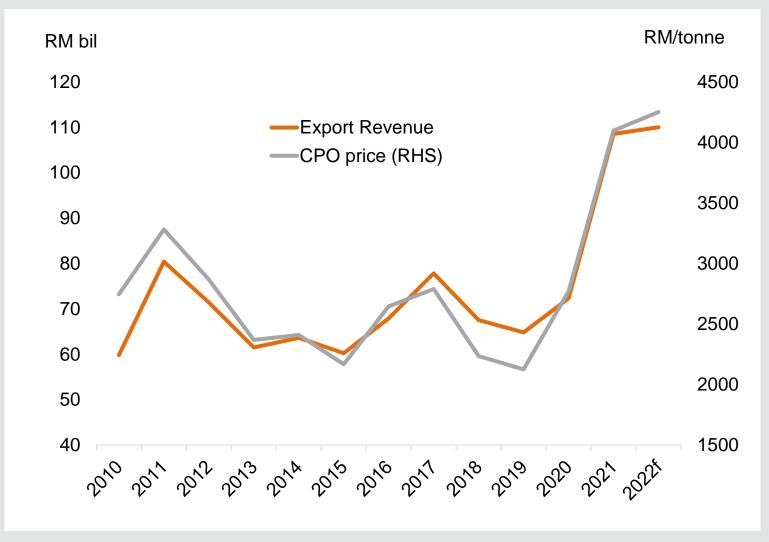


## **Industry Focus: Palm Oil (7/9)**



- India (20.7% of Malaysia's exports), China (10.8%) and EU (9.4%) are the top 3 largest importers of Malaysia's palm oil in 2021.
- MPOB expects **CPO prices to remain around the RM5,000-RM8,000 range until Apr-May 2022** before stabilising during the high CPO production season in 2H. For full year 2022, CPO price is forecast to average at RM4,250/tonne. The export revenue of palm oil and other palm-based products is expected to improve 1.4% to RM110 bil this year (2021: RM108.52 bil).





\*2022f is MPOB's projection





## **Industry Focus: Palm Oil (8/9)**



1,902
1.6
391,768
90.9

□ Sabah (24.1%), Sarawak (21.6%), Johor (15.7%) & Pahang (15.4%) account for ~80% of Malaysia's palm oil production in 2021.

☐ Malaysia's overall average capacity utilisation rate by mills stood at (83%) in 2020.

Sabah	
Production (Ton th)	4,362
FFB Yield per Hectare (Ton)	1.3
Planted Area (ha)	1,543,054
Average Capacity Utilisation Rate (%)	65.4

In terms of efficiency in land use, Perak & Selangor are the top 2 Malaysian states, with FFB yield/hectare of 1.62 & 1.60, respectively (national avg: 1.29)

Pahang	
Production (Ton th)	2,796
FFB Yield per Hectare (Ton)	1.3
Planted Area (ha)	782.247
Average Capacity Utilisation Rate (%)	96.2

	2,796		7
(Ton)	1.3	Borneo states have a combined	
,	782.247	3.13 mil hectare of planted area in 2020 <b>(53.3% of country's total</b>	
sation Rate (%)		planted area).	İ
			-

Selangor <b>G</b>	N.
Production (Ton th)	522
FFB Yield per Hectare (Ton)	1.6
Planted Area (ha)	126,525
Average Capacity Utilisation Rate (%)	80.2

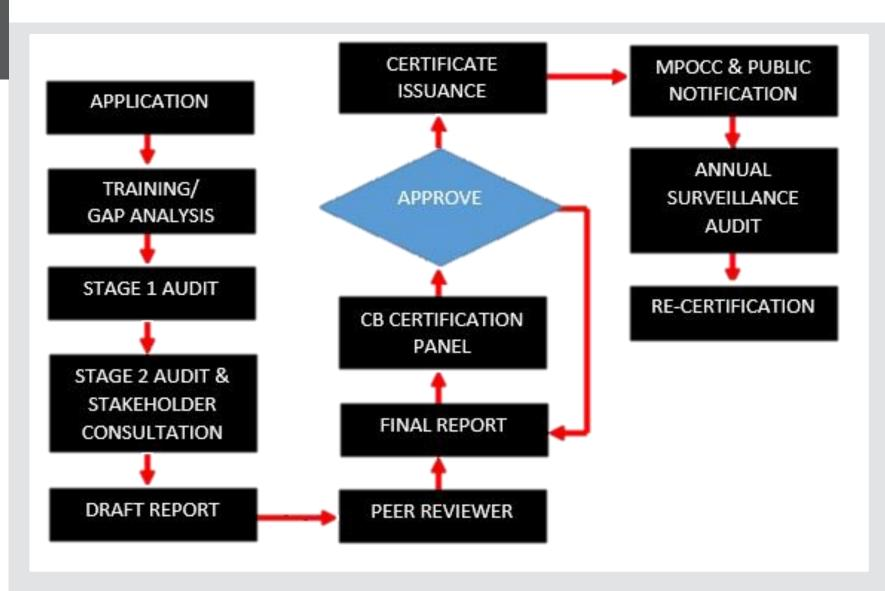
Johor	
Production (Ton th)	2,851
FFB Yield per Hectare (Ton)	1.5
Planted Area (ha)	740,828
Average Capacity Utilisation Rate (%)	95.5

Sarawak <b>S</b>	
Production (Ton th)	3,908
FFB Yield per Hectare (Ton)	1.2
Planted Area (ha)	1,584,520
Average Capacity Utilisation Rate (%)	88.4

<sup>\*</sup>The deeper the colour of the state, the higher the production of palm oil.

## **Industry Focus: Palm Oil (9/9)**





85%

Proportion of palm oil certified by MSPO which addresses the environmental, social & economic aspects of palm oil production

#### The MSPO Principles consists:

- . Management Commitment & Responsibilities
- i. Transparency
- iii. Compliance to Legal Requirements
- v. Social Responsibility, Health, Safety and Employment Conditions
- v. Environment, Natural Resources, Biodiversity and Ecosystem
- vi. Best Practices
- vii. The Development of New Planting

The MSPO is divided into 4 parts of general principles:

General principles

For independent smallholders

For palm oil mills

For oil palm plantations & organised smallholders







#### **DISCLAIMER**

SME BANK has exclusive proprietary rights in the data or information provided herein. This document is the property of SME BANK and is protected by Malaysian and international copyright laws and conventions. The data and information shall only be used for intended purposes and not for any improper or unauthorised purpose. All information contained herein shall not be copied or otherwise reproduced, repackaged, transmitted, transferred, disseminated, redistributed or resold for any purpose, in whole or in part, in any form or manner, or by any means or person without SME BANK's prior written consent.

This research report provides general information only. Neither the information nor any opinion expressed constitutes an offer or an invitation to make an offer, to buy or sell any securities or other investment or any options, futures or derivatives related to such securities or investments. It is not intended to provide personal investment advice and it does not take into account the specific investment objectives, financial situation and the particular needs of any specific person who may receive this report. Investors should seek financial advice regarding the appropriateness of investing in any securities, other investment or investment strategies discussed or recommended in this report and should understand that statements regarding future prospects may not be realised. Investors should note that income from such securities or other investments, if any, may fluctuate and that price or value of such securities and investments may rise or fall. Accordingly, investors may receive back less than originally invested. Past performance is not necessarily a guide to future performance. Any information relating to the tax status of financial instruments discussed herein is not intended to provide tax advice or to be used by anyone to provide tax advice. Investors are urged to seek tax advice based on their particular circumstances from an independent tax professional.

Any opinion, analysis, observation, commentary and/or statement made by SME BANK are solely statements of opinion based on information obtained from sources which SME BANK believes to be reliable and therefore, shall not be taken as a statement of fact under any circumstance. SME BANK does not and is in no position to independently audit or verify the truth and accuracy of the information contained in the document and shall not be responsible for any error or omission or for the loss or damage caused by, resulting from or relating to the use of such information. Analysts based in SME BANK offices produce research on macroeconomics, equities, fixed income, currencies, commodities and portfoliostrategy.

SME BANK and its affiliates, subsidiaries and employees shall not be liable for any damage or loss arising from the use of and/or reliance on documents produced by SME BANK or any information contained therein. Anyone using and/or relying on SME BANK document and information contained therein solely assumes the risk in making use of and/or relying on such document and all information contained therein and acknowledges that this disclaimer has been read and understood, and agrees to be bounded by it.









## Small Medium Enterprise Development Bank Malaysia Berhad 49572-H Menara SME Bank, Jalan Sultan Ismail 50250 Kuala Lumpur **Tel:** 03-2615 2020 **Fax:** 03-2698 1748 **Email:** customercare@smebank.com.my www.smebank.com.my











An agency under



